

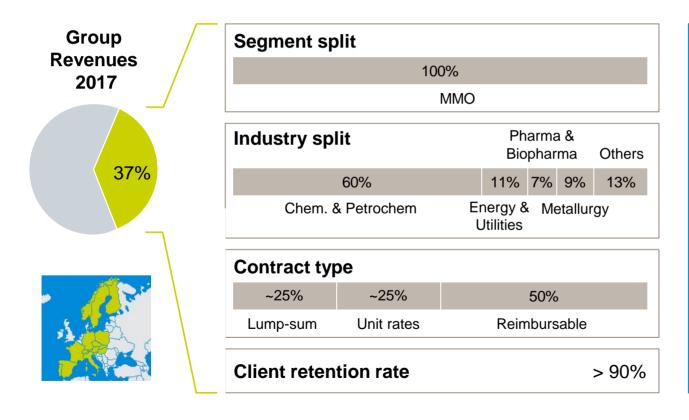
Bilfinger SE | Capital Markets Day 2018


MMO Continental Europe

Gerald Pilotto, Executive President Frankfurt, June 13, 2018

MMO Continental Europe – Profile

Largest division within Bilfinger with high share of recurring business

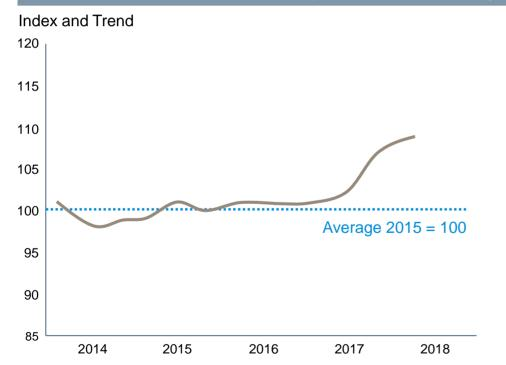




page 2

MMO Continental Europe – Current market situation Chemical boom in Germany leads to increased clients' CAPEX

Production of German chemical-pharmaceut. industry



Highlights

- Among the world's TOP 10 chemical producers,
 Germany ranks fourth and first in Europe
 - Consolidation and strategic mergers in the Chemical market create opportunities
- Outsourcing trend continues

OPEX

Stable maintenance business on good level

CAPEX

- Chemical (brown-field) investments in Europe continue to be strong
- Europe becomes increasingly attractive also for foreign investments – growing at an aboveaverage rate compared to other regions

Source: Verband der Chemischen Industrie e.V., Chemie-Barometer, May 25, 2018

MMO Continental Europe

Bilfinger with clear #1 position in Germany and also in Europe



- Biggest and most established player in DACH region and Continental Europe
 - A broad customer base provides us with deep understanding of their needs
- Offering the most efficient maintenance concept for our customers



 Unlocking full potential of digitalization for the process industry



BMA and BMCStandardized benchmark and references

Industry	Ø Evaluation (spider- diagram)	Ø Maintenance cost ratio	Ø Maintenance personnel costs proportion	Ø Materials proportion	Ø Maintenance third party proportion	Ø Turnover related main- tenance ratio	Ø Proportion of maintenance staff
Industry #1	71.2%	0.9%	11.1%	41.7%	47.2%	-	12.2%
Industry #2	59.7%	-	36.0%	15.0%	49.0%	-	16.5%
Industry #3	61.8%	3.7%	34.1%	26.1%	44.2%	3.2%	11.7%
Industry #4	61.7%	1.6%	50.4%	23.3%	26.4%	-	52.4%
Industry #5	59.7%	2.1%	44.7%	35.1%	20.2%	3.4%	11.4%
Industry #6	56.7%	-	-	-	-	-	-
Industry #7	63.0%	1.9%	46.2%	32.5%	21,2%	-	26.4%
Industry #8	51.8%	5.1%	16.4%	35.4%	48.2%	1.5%	-
Industry #9	50.5%	2.8%	36.0%	38.2%	32.3%	-	10.4%
Industry #10	64.8%	5.0%	44.4%	45.0%	9.6%	-	-
Industry #11	52.0%	-	29.3%	42.9%	27.8%	4.3%	6.4%
Industry #12	35.4%	11.0%	57.8%	32.2%	10.0%	-	5.8%

Highlights

- With the insight of more than 400 concluded **BMAs** (Bilfinger Maintenance Analysis) we are able to
 - benchmark each customer's maintenance performance
 - quantify savings potential
 - Bilfinger's own benchmark enables evaluation of maintenance performance a per industry
 - BMC optimizes the maintenance costs – customized, on a sustained basis, with the help of different strategies

MMO Continental Europe

Turnaround business a major driver for volume and margin in upcoming years

Turnaround business

- Comprehensive maintenance only feasible in planned shut down facilities
- Up to 1,000 engineers, technicians and blue collar workers mobilized and involved in a few weeks' period
- Multidiscipline services, including projects
- Turnaround projects typically recurring every 4 to 5 years

Trends

- Increasing requirements for quality and safety
- With aging plants, higher need for maintenance and repair
- More complex tasks due to higher degree of plant automation and increasing scope of end products
- Increasing demand for bundled services to manage complexity
- Competition rather decreasing

Bilfinger Positioning

- Significant own capacities of skilled workers, technicians and engineers
- Covering the full scope of
 - Planning
 - Coordination
 - Execution
 - Analytics
 - Documentation
- Highly specialized entities with broad references
- → One face to customer
- High-end service with attractive margin uplift

MMO Continental Europe Turnaround Bilfinger with excellent reputation and references













Keep Discovering



- Focus on Petrochemicals & Chemicals
 - Regional focus:
 Germany
 Austria
 Switzerland
 Nordics
 Central Eastern Europe
 UK (export)
 BeNe (export)
 - Middle East as next step

Existing customers / references (not exhaustive)