
Interim Report 3m 2009

Investors' and Analysts' Conference Call on May 07, 2009 Andreas Müller, Head of Corporate Accounting, IR, M&A Bettina Schneider, Senior Manager Investor Relations



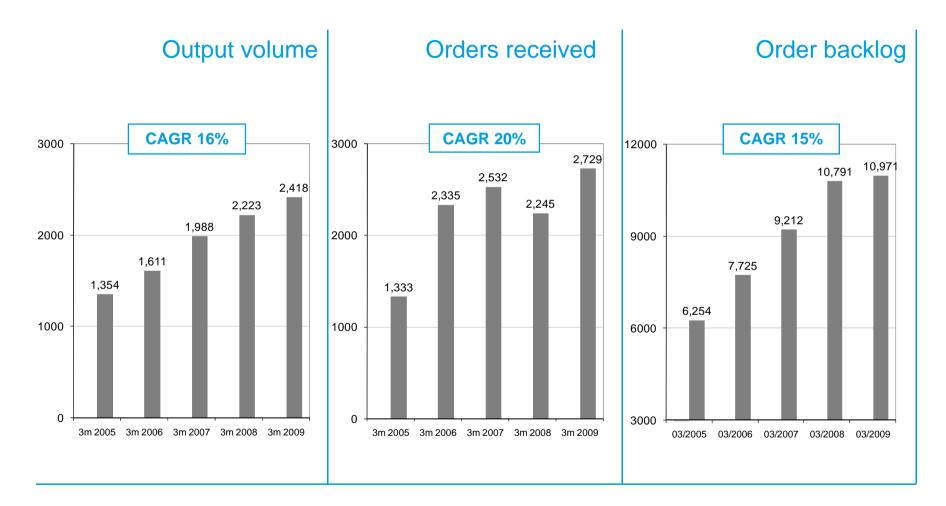


3m 2009: Highlights

- A good start in 2009
- High order intake in Services
- Strong increase in operating profit
- No substantial impact from the economic crisis yet
- Outlook for full year confirmed

The Multi Service Group. BILFINGER BERGER

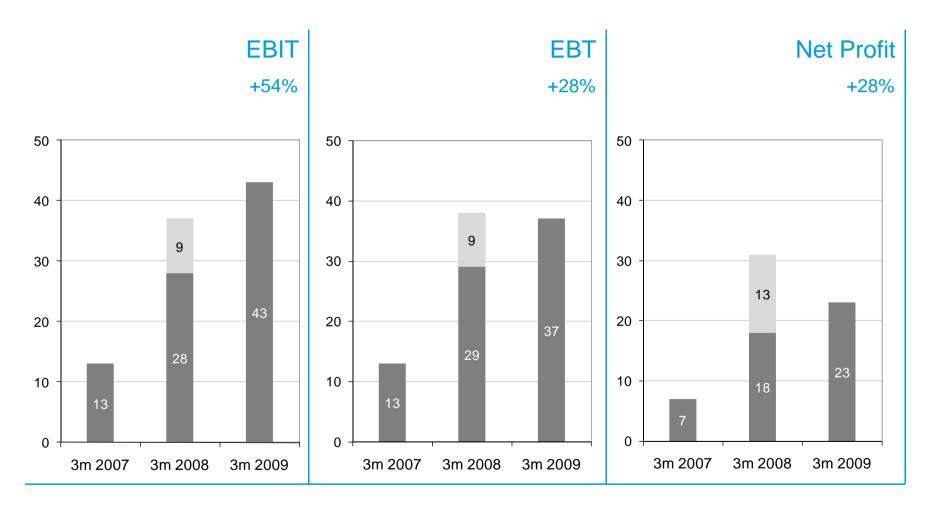
Output volume and orders received up in Services High order backlog provides good visibility



In €million

May 07, 2009 Bilfinger Berger AG Conference Call 3m 2009

Again strong increase in earnings on a comparable base



Sale of office buildings used by Bilfinger Berger

In €million

May 07, 2009 Bilfinger Berger AG Conference Call 3m 2009

Civil: New projects in Germany, Australia and Scotland

Markets and highlights

- Decrease in output volume and order backlog as a result of the sale of Razel
- Increase in orders received due to new major projects
- Economic stimulus packages should support market demand

Outlook 2009

 Lower volume due to sale of Razel, but increase in earnings

in € million	3m 2008	3m 2009	Change	2008
Output volume	850	741	-13%	4,161
Orders received	714	802	12%	3,541
Order backlog	5,193	4,386	-16%	4,482
Capital expenditure	22	9	-59%	120
EBIT	3	3	0%	17

Building and Industrial: Falling demand for commercial construction

Markets and highlights

- Orders received decreased due to weaker demand for commercial construction and our unchanged selectivity
- Partially compensated by public-sector demand

Outlook 2009

 Volume at previous year's level, increase in earnings

in € million	3m 2008	3m 2009	Change	2008
Output volume	447	490	10%	2,020
Orders received	289	255	-12%	1,915
Order backlog	2,228	2,031	-9%	2,263
Capital expenditure	1	1	0%	13
EBIT	-2	1		14

Services: Key framework agreements renewed

Markets and highlights

- Strong growth in output volume, orders received and EBIT
- Output volume in Industrial Services: €635 million Power Services: €227 million Facility Services: €320 million
- Organic growth rates:
 4% in output volume, 6% in EBIT
- Stable EBIT margin of 3.5%

Outlook 2009

 Output volume at least at prior year's level Earnings are not expected to reach the very good level of 2008

in € million	3m 2008	3m 2009	Change	2008
Output volume	924	1,182	28%	4,578
Orders received	1,232	1,671	36%	4,875
Order backlog	3,373	4,568	35%	3,919
Capital expenditure	14	17	21%	96
EBIT	32	41	28%	224

Concessions: Financial Close for motorway project

Markets and highlights

- Currently, financing of new projects difficult due to financial market crisis
- Nevertheless financial close for M80 motorway project in Scotland: investment volume € 340 million, committed equity € 44 million
- Medium to long-term, PPP models will benefit from tighter public-sector budgets

Outlook 20	009		
•			

 Seven projects will be put into operation, significantly increasing the value of our portfolio

number / in € million	3m 2008	3m 2009	Change	2008
Projects in portfolio	19	25	32%	24
thereof under construction	9	14	56%	13
Committed equity	172	334	94%	291
thereof paid-in	71	118	66%	101
EBIT	-1	2		9



Outlook confirmed

- Based on current assessments of future economic development we expect for 2009:
 - Output volume in the range of €10 billion
 - EBIT and net profit at least at prior year's level after adjustment for the exceptional item from the sale of Razel – of €250 million and €140 million respectively



Underlying tax rate of 34% Positive effect in 2008 due to sale of office buildings to a REIT

in € million	3m 2008 reported	3m 2008 before one-time effects	3m 2009	FY 2008
EBIT	37	28	43	298
Net interest result	1	1	-6	-15
ЕВТ	38	29	37	283
Income taxes	-7	-11	-14	-79
Minority interest	0	0	0	-4
Net profit	31	18	23	200

Current interest result has decreased as expected

in € million	3m 2008	3m 2009	FY 2008
Interest income	8	6	34
Interest expense	-3	-5	-22
Gain on disposal of securities	0	0	1
Current interest result	5	1	13
Net interest from pensions	-2	-3	-10
Interest expense for minority interest	-2	-4	-18
Net interest result	1	-6	-15



Solid financial situation and capital structure No short-term refinancing needs, sufficient flexibility for further development of business

in € million	Mar 31 2008	Jun 30 2008	•		
Cash & marketable securities	697	556	607	720	383
Financial liabilities (excluding non-recourse)	-115	-127	-372	-328	-336
Pension provisions	-136	-142	-220	-219	-222
Net cash (+) / net debt (-) position	446	287	15	173	-175
Concessions equity bridge loans	59	54	83	90	164
Intra-year working capital need				- 250 to - 300	
Valuation net cash (+) / net debt (-)					0 to -50

→ Equity-bridge loans for Concessions projects have already been invested, but are not yet reflected in paid-in equity

Strong increase in working capital after very favorable development in 2008



in € million	3m 2008	3m 2009	FY 2008
Cash earnings	54	59	322
Change in working capital	-128	-285	161
Gains on disposals of non-current assets	-11	-2	-126
Cash flow from operating activities	-85	-228	357
Net capital expenditure on property, plant and equipment / Intangibles	69	-27	-108
Proceeds from the disposal of financial assets	0	0	92
Free Cashflow	-16	-255	341
Investments in financial assets	-24	-90	-460
Cash flow from financing activities	-51	5	83
Change in cash and marketable securities	-91	-340	-36
Other adjustments	-8	3	-40
Cash and marketable securities at January 1	796	720	796
Cash and marketable securities at March 31 / December 31	697	383	720

May 07, 2009 Bilfinger Berger AG Conference Call 3m 2009

Disclaimer

This presentation has been produced for support of oral information purposes only and contains forward-looking statements which involve risks and uncertainties. Forward-looking statements are statements that are not historical facts, including statements about our beliefs and expectations. Such statements made within this document are based on plans, estimates and projections as they are currently available to Bilfinger Berger AG. Forward-looking statements are therefore valid only as of the date they are made, and we undertake no obligation to update publicly any of them in light of new information or future events. Apart from this, a number of important factors could therefore cause actual results to differ materially from those contained in any forward-looking statement. Such factors include the conditions in worldwide financial markets as well as the factors that derive from any change in worldwide economic development.

This document does not constitute any form of offer or invitation to subscribe for or purchase any securities. In addition, the shares of Bilfinger Berger AG have not been registered under United States Securities Law and may not be offered, sold or delivered within the United States or to U.S. persons absent registration under or an applicable exemption from the registration requirements of the United States Securities Law.